

# Dewsnup, King and Olsen

**Parking Instructions** 

#### **Office Address:**

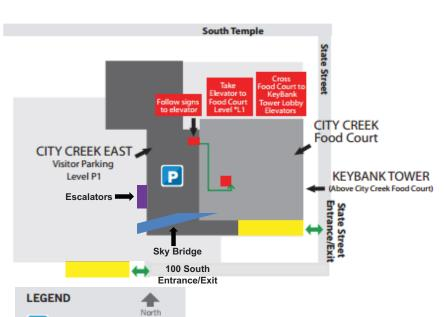
36 South State Street KeyBank Tower, Suite 2400 Salt Lake City, UT 84111 Phone: 801-533-0400


Open Parking

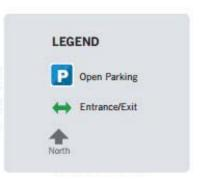
Entrance/Exit

Elevator

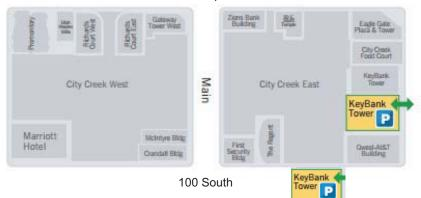
We provide parking validation for City Creek Parking.







#### South Temple Street



## KeyBank Tower Access - Indoors through City Creek Food Court

- 1. Enter City Creek East Parking from State Street (southbound access only) or from 100 South (westbound access only).
- 2. Follow signs to elevator (northwest corner)
- 3. Take elevator to (L1) food court level
- 4. Follow signs to City Creek/KeyBank elevators
- 5. Take elevator to KeyBank Lobby (L)
- 6. Follow signs to high-rise elevators serving floors16-26
- 7. Press 24 on elevator keypad

### **KeyBank Tower Access – Outdoors through City Creek Mall**

- 1. Enter City Creek East Parking from State Street (southbound access only) or from 100 South (westbound access only).
- 2. Follow signs to escalators
- 3. Take escalators to upper mall level (L2)
- 4. Cross sky bridge to KeyBank building (to the east of the escalators)
- 5. Enter KeyBank lobby to high-rise
- 6. Follow signs to high-rise elevators serving floors 16-26
- 7. Press 24 on elevator keypad

For additional instructions please call us at 801-533-0400